# **ZANEEN**®

# **IMAGINE FLEX SURFACE**

A3D105	-		-	-		
base number	LED	Color	Finishes	Finishes	-	
	Dimming	Temperature	(Diamond)	(Triangle)		

1.To build a product code in our configurator select the specify button on the base model # product page

2. To build a manual product code on this datasheet choose from the options listed below in blue font and add the suffix to the base model #

### **GENERAL**

Series: Imagine	
Subseries: Imagine Flex	
Brand: Prolicht	
Division: Architectural	
Mounting Type: Surface	
Mounting Location: Ceiling	
Subcategory: Spots	

Mounting Type: Surface	
Mounting Location: Ceiling	
Subcategory: Spots	
PHYSICAL	
Shape: Cylinder	
Diameter (mm): 75	
Diameter (in): 2 15/16	
Height (mm): 190	
Height (in): 7 ½	
Max. Overall Height (mm): 235	
Max. Overall Height (in): 9 ½	
Light Distribution: Adjustable / Direct	
Weight (kg): 0.919	
Weight (lbs): 2.02	

Fixture Finish: SSR / BKV / CWI / CRY / HAB / LAG / UFT / ITA / RUA / RUR / MIC / FTG / MYG / TWT / LOD / PUS / FRO / FUP / KIA / POP / BLS / SPG / MEY / GOH / GUM / CHC / COM / ABZ / JAG / OBR / MOS / ROR

Fixture Material: Aluminum Die Cast

### **ELECTRICAL**

Lamp Type: LED (Zhaga Standard)

Input Wattage (W): 20

Total Output Wattage (W): 18.2

Dimming: Tri-Mode (Non-Dimming and Phase Dimming (120Vac only) and 0-10V Dimming)

Driver Included: Yes

Driver Location: Integrated

Driver Type: Constant Current - Universal

Driver Class: Class 2

Input Voltage (V): 120 - 277 Constant Current (MA): 500

Number of LEDs: 1

Color Temperature (°K): 2700 / 3000 / 3500 / 4000

Max. Delivered Lumen (lm): 788 / 817 / 859 / 876

Nominal Lumen (lm): 1782 / 1848 / 1941 / 1981

CRI: >90 CRI

Lamp Life (hrs): 50000

OPTICAL

Reflector°: 14° to 48°

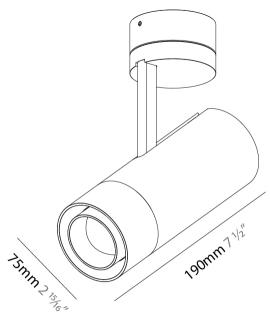
Adjustability: Rotational 350°; Tilt 90°

RATINGS AND CERTIFICATIONS

Certified By: Certified for North American Standards

PROJECT	
TYPE	
SPECIFIER	
QUANTITY	
DATE	













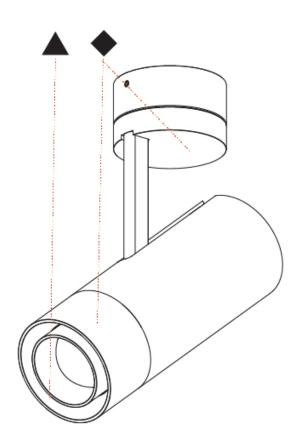




# **IMAGINE FLEX SURFACE**

A3D105-

PROJECT
ГҮРЕ
SPECIFIER
QUANTITY
DATE





# ZANEEN.

# **IMAGINE 60 SURFACE**

ΛO	n	1	1	1	
A.S	u	_	_	_	-

base number LED Color Finishes Reflector Lens
Dimming Temperature (Diamond) Options Options

1.To build a product code in our configurator select the specify button on the base model # product page

2. To build a manual product code on this datasheet choose from the options listed below in blue font and add the suffix to the base model #

### **GENERAL**

Series: Imagine
Subseries: Imagine 60
Brand: Prolicht
Division: Architectural
Mounting Type: Surface
Mounting Location: Ceiling
Subcategory: Spots

Subcategory: Spots

PHYSICAL

Shape: Cylinder

Diameter (mm): 60

Diameter (in): 2 <sup>3</sup>/<sub>8</sub>

Height (mm): 170

Height (in): 6 <sup>11</sup>/<sub>16</sub>

Max. Overall Height (mm): 215

Max. Overall Height (in): 8 <sup>7</sup>/<sub>16</sub>

Light Distribution: Adjustable / Direct

Weight (kg): 0.604

Weight (kg): 0.604 Weight (lbs): 1.33

Fixture Finish: SSR / BKV / CWI / CRY / HAB / LAG / UFT / ITA / RUA / RUR / MIC / FTG / MYG / TWT / LOD / PUS / FRO / FUP / KIA / POP / BLS / SPG / MEY / GOH / GUM / CHC / COM / ABZ / JAG / OBR / MOS / ROR

Fixture Material: Aluminum Die Cast

### **ELECTRICAL**

Lamp Type: LED (Zhaga Standard)

Input Wattage (W): 13

Total Output Wattage (W): 11.8

Dimming: Tri-Mode (Non-Dimming and Phase Dimming (120Vac only) and 0-10V Dimming)

Driver Included: Yes

Driver Location: Integrated

Driver Type: Constant Current - Universal

Driver Class: Class 2

Input Voltage (V): 120 - 277

Constant Current (MA): 500

### LED

Number of LEDs: 1

Color Temperature (°K): 2700 / 3000 / 3500 / 4000

Max. Delivered Lumen (lm): 987 / 1023 / 1076 / 1098

Nominal Lumen (lm): 1304 / 1352 / 1421 / 1450

CRI: >90 CRI

Lamp Life (hrs): 50000

### OPTICAL


Reflector°: 18//34/46

Optic°: Lens Pack - No Lens / Linear Spread Lens / Honeycomb / Spread Lens

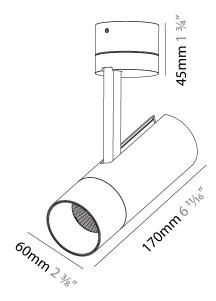
Adjustability: Rotational 350°; Tilt 90°

### **RATINGS AND CERTIFICATIONS**

Certified By: Certified for North American Standards









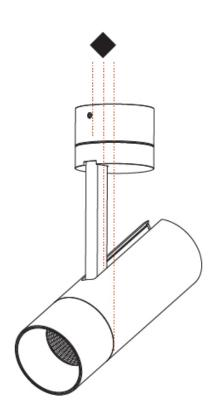




# **IMAGINE 60 SURFACE**

A3D111-

PROJECT
ГҮРЕ
SPECIFIER
QUANTITY
DATE







# **IMAGINE 60 SURFACE**

Λ3	n	1	1	<b>7</b> _
м.э	u	_	-	

base number

LED	Color	Ī
Dimming	Temperature	(

1.To build a product code in our configurator select the specify button on the base model # product page

2. To build a manual product code on this datasheet choose from the options listed below in blue font and add the suffix to the base model #

### **GENERAL**

Series: Imagine	
Subseries: Imagine 60	
Brand: Prolicht	
Division: Architectural	
Mounting Type: Surface	
Mounting Location: Ceiling	
Subcategory: Spots	

Mounting Type: Surface
Mounting Location: Ceiling
Subcategory: Spots
PHYSICAL
Shape: Cylinder
Diameter (mm): 60
Diameter (in): 2 3/8
Height (mm): 170
Height (in): 6 11/16
Max. Overall Height (mm): 215
Max. Overall Height (in): 8 $\frac{7}{16}$
Light Distribution: Adjustable / Direct
Weight (kg): 0.572
Weight (lbs): 1.26

Fixture Finish: SSR / BKV / CWI / CRY / HAB / LAG / UFT / ITA / RUA / RUR / MIC / FTG / MYG / TWT / LOD / PUS / FRO / FUP / KIA / POP / BLS / SPG / MEY / GOH / GUM / CHC / COM / ABZ / JAG / OBR / MOS / ROR

Fixture Material: Aluminum Die Cast

### **ELECTRICAL**

Lamp Type: LED (Zhaga Standard)
Input Wattage (W): 13.2 / 16.5

Total Output Wattage (W): 12 / 15

Dimming: Tri-Mode (Non-Dimming and Phase Dimming (120Vac only) and 0-10V Dimming)

Driver Included: Yes
Driver Location: Integrated

Driver Type: Constant Current - Universal

Driver Class: Class 2 Input Voltage (V): 120 - 277

Constant Current (MA): 350

### LED

Number of LEDs: 1

Color Temperature (°K): 2700 / 3000 / 3500 / 4000

Max. Delivered Lumen (lm): 520 / 580 / 627 / 640

CRI: >90 CRI Lamp Life (hrs): 50000

OPTICAL

Reflector°: 10

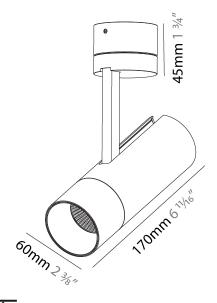
Adjustability: Rotational 350°; Tilt 90°

# RATINGS AND CERTIFICATIONS

Certified By: Certified for North American Standards

PROJECT			
TYPE			
SPECIFIER			
QUANTITY			
DATE			







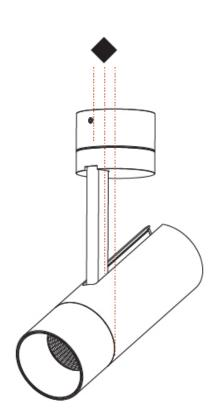




# **IMAGINE 60 SURFACE**

A3D112-

PROJECT	
ТҮРЕ	_
SPECIFIER	_
QUANTITY	_
DATE	_





# ZANEEN

# **IMAGINE 75 SURFACE**

Δ3	n	1	1	2	_
<b>A.</b> 3	u	_			_

base number

Temperature (Diamond)

1.To build a product code in our configurator select the specify button on the base model # product page

2. To build a manual product code on this datasheet choose from the options listed below in blue font and add the suffix to the base model #

### **GENERAL**

Series: Imagine Subseries: Imagine 75 Brand: Prolicht Division: Architectural Mounting Type: Surface Mounting Location: Ceiling

Subcategory: Spots PHYSICAL Shape: Cylinder Diameter (mm): 75 Diameter (in): 2 15/16 Height (mm): 190 Height (in): 7 1/2 Max. Overall Height (mm): 235 Max. Overall Height (in): 9 1/4 Light Distribution: Adjustable / Direct Weight (kg): 0.919

Weight (lbs): 2.02

Fixture Finish: SSR / BKV / CWI / CRY / HAB / LAG / UFT / ITA / RUA / RUR / MIC / FTG / MYG / TWT / LOD / PUS / FRO / FUP / KIA / POP / BLS / SPG / MEY / GOH / GUM / CHC / COM / ABZ / JAG / OBR / MOS / ROR

Fixture Material: Aluminum Die Cast

### **ELECTRICAL**

Lamp Type: LED (Zhaga Standard)

Input Wattage (W): 20.9

Total Output Wattage (W): 19

Dimming: Tri-Mode (Non-Dimming and Phase Dimming (120Vac only) and 0-10V Dimming)

Driver Included: Yes

Driver Location: Integrated

Driver Type: Constant Current - Universal

Driver Class: Class 2

Input Voltage (V): 120 - 277

Constant Current (MA): 500

Number of LEDs: 1

Color Temperature (°K): 2700 / 3000 / 3500 / 4000

Max. Delivered Lumen (lm): 1490 / 1530 / 1607 / 1640

CRI: >90 CRI

Lamp Life (hrs): 50000


## OPTICAL

Reflector°: 20 / 25 / 40

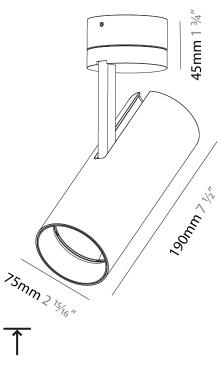
Adjustability: Rotational 350°; Tilt 90°

# **RATINGS AND CERTIFICATIONS**

Certified By: Certified for North American Standards







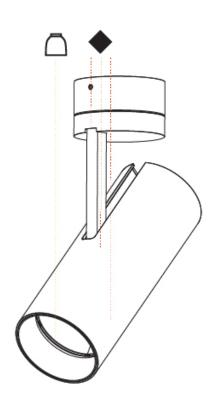




# **IMAGINE 75 SURFACE**

A3D113-









## **IMAGINE 75 SURFACE**

Δ3	ח	1	1	4-
<b>A.</b> 3	u	_	_	-

base number

Temperature (Diamond)

1.To build a product code in our configurator select the specify button on the base model # product page

2. To build a manual product code on this datasheet choose from the options listed below in blue font and add the suffix to the base model #

### **GENERAL**

Series: Imagine Subseries: Imagine 75 Brand: Prolicht Division: Architectural Mounting Type: Surface Mounting Location: Ceiling

Subcategory: Spots PHYSICAL Shape: Cylinder Diameter (mm): 75 Diameter (in): 2 15/16 Height (mm): 190 Height (in): 7 1/2 Max. Overall Height (mm): 235 Max. Overall Height (in): 9 1/4 Light Distribution: Adjustable / Direct Weight (kg): 0.919 Weight (lbs): 2.02

Fixture Finish: SSR / BKV / CWI / CRY / HAB / LAG / UFT / ITA / RUA / RUR / MIC / FTG / MYG / TWT / LOD / PUS / FRO / FUP / KIA / POP / BLS / SPG / MEY / GOH / GUM / CHC / COM / ABZ / JAG / OBR / MOS / ROR

Fixture Material: Aluminum Die Cast

### **ELECTRICAL**

Lamp Type: LED (Zhaga Standard) Input Wattage (W): 13.2 / 16.5 Total Output Wattage (W): 12 / 15

Dimming: Tri-Mode (Non-Dimming and Phase Dimming (120Vac only) and 0-10V Dimming)

Driver Included: Yes

Driver Location: Integrated

Driver Type: Constant Current - Universal

Driver Class: Class 2 Input Voltage (V): 120 - 277

Constant Current (MA): 350

Number of LEDs: 1

Color Temperature (°K): 2700 / 3000 / 3500 / 4000

Max. Delivered Lumen (lm): 870 / 970 / 1038 / 1060

CRI: >90 CRI

Lamp Life (hrs): 50000

## OPTICAL

Reflector°: 10

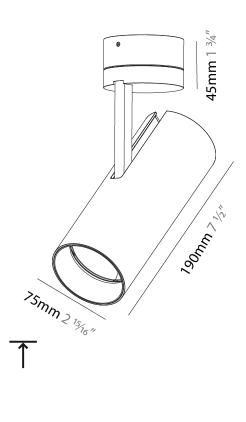
Adjustability: Rotational 350°; Tilt 90°

# **RATINGS AND CERTIFICATIONS**

Certified By: Certified for North American Standards







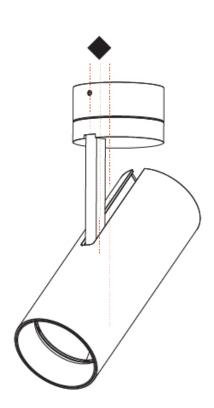




# **IMAGINE 75 SURFACE**

A3D114-

PROJECT	_
YPE	
PECIFIER	_
QUANTITY	-
DATE	-





# **ZANEEN**

# **IMAGINE 90 SURFACE**

	~	_	•	4	_
Δ	- 4	.,	•		~-

Temperature (Diamond) Options

1.To build a product code in our configurator select the specify button on the base model # product page

2. To build a manual product code on this datasheet choose from the options listed below in blue font and add the suffix to the base model #

### **GENERAL**

Series: Imagine	
Subseries: Imagine 90	
Brand: Prolicht	
Division: Architectural	
Mounting Type: Surface	
Mounting Location: Ceiling	
Subcategory: Spots	

Mounting Type: Surface
Mounting Location: Ceiling
Subcategory: Spots
PHYSICAL
Shape: Cylinder
Diameter (mm): 90
Diameter (in): $3\frac{9}{16}$
Height (mm): 210
Height (in): 8 1/4
Max. Overall Height (mm): 255
Max. Overall Height (in): $10\frac{1}{16}$
Light Distribution: Adjustable / Direct
Weight (kg): 1.184
Weight (lbs): 2.60

Fixture Finish: SSR / BKV / CWI / CRY / HAB / LAG / UFT / ITA / RUA / RUR / MIC / FTG / MYG / TWT / LOD / PUS / FRO / FUP / KIA / POP / BLS / SPG / MEY / GOH / GUM / CHC / COM / ABZ / JAG / OBR / MOS / ROR

Fixture Material: Aluminum Die Cast

### **ELECTRICAL**

Lamp Type: LED (Zhaga Standard)

Input Wattage (W): 28.6

Total Output Wattage (W): 26

Dimming: Tri-Mode (Non-Dimming and Phase Dimming (120Vac only) and 0-10V Dimming)

Driver Included: Yes

Driver Location: Integrated

Driver Type: Constant Current - Universal

Driver Class: Class 2

Input Voltage (V): 120 - 277

Constant Current (MA): 700

### Number of LEDs: 1

Color Temperature (°K): 2700 / 3000 / 3500 / 4000

Max. Delivered Lumen (lm): 2210 / 2270 / 2391 / 2440

CRI: >90 CRI

Lamp Life (hrs): 50000

# OPTICAL

Reflector°: 18 / 26 / 40

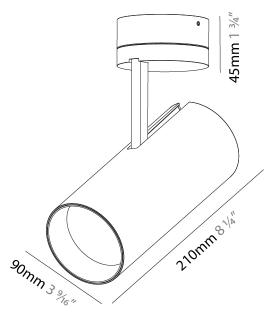
Adjustability: Rotational 350°; Tilt 90°

# **RATINGS AND CERTIFICATIONS**

Certified By: Certified for North American Standards

PROJECT		
TYPE		
SPECIFIER		
QUANTITY		
DATE		





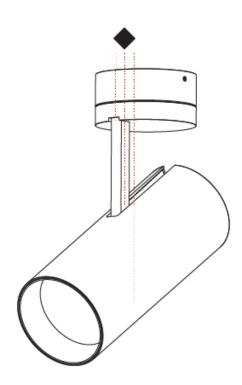




# **IMAGINE 90 SURFACE**

A3D115-

PROJECT		
TYPE		
SPECIFIER		
QUANTITY		
DATE		





# ZANEEN

# **IMAGINE 90 SURFACE**

Δ3	n	1	1	6-
	u	_	_	u-

Temperature (Diamond)

1.To build a product code in our configurator select the specify button on the base model # product page

2. To build a manual product code on this datasheet choose from the options listed below in blue font and add the suffix to the base model #

### **GENERAL**

Series: Imagine Subseries: Imagine 90 Brand: Prolicht Division: Architectural Mounting Type: Surface Mounting Location: Ceiling

Subcategory: Spots **PHYSICAL** Shape: Round Diameter (mm): 90 Diameter (in): 3 1/16 Height (mm): 210 Height (in): 8 1/4 Max. Overall Height (mm): 255 Max. Overall Height (in):  $10^{\frac{1}{16}}$ Light Distribution: Adjustable / Direct Weight (kg): 1.184 Weight (lbs): 2.60

Fixture Finish: SSR / BKV / CWI / CRY / HAB / LAG / UFT / ITA / RUA / RUR / MIC / FTG / MYG / TWT / LOD / PUS / FRO / FUP / KIA / POP / BLS / SPG / MEY / GOH / GUM / CHC / COM / ABZ / JAG / OBR / MOS / ROR

Fixture Material: Aluminum Die Cast

### **ELECTRICAL**

Lamp Type: LED (Zhaga Standard) Input Wattage (W): 13.2 / 16.5 Total Output Wattage (W): 12 / 15

Dimming: Tri-Mode (Non-Dimming and Phase Dimming (120Vac only) and 0-10V Dimming)

Driver Included: Yes

Driver Location: Integrated

Driver Type: Constant Current - Universal

Driver Class: Class 2

Input Voltage (V): 120 - 277

Constant Current (MA): 350

Number of LEDs: 1

Color Temperature (°K): 2700 / 3000 / 3500 / 4000

Max. Delivered Lumen (lm): 830 / 930 / 1009 / 1030

CRI: >90 CRI

Lamp Life (hrs): 50000

### OPTICAL

Reflector°: 10

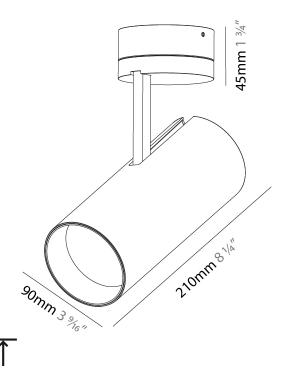
Adjustability: Rotational 350°; Tilt 90°

# **RATINGS AND CERTIFICATIONS**

Certified By: Certified for North American Standards







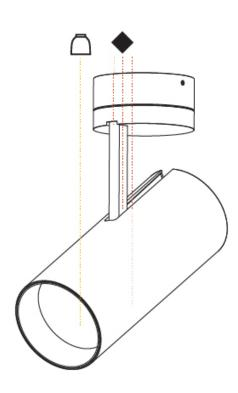




# **IMAGINE 90 SURFACE**

A3D116-

PROJECT	
YPE	_
PECIFIER	_
QUANTITY	_
DATE	_







# **IMAGINE**

PROJECT		
TYPE		
SPECIFIER		
QUANTITY		
DATE		

### **Fixture Finish**



Digital: Not all screens are calibrated the same, and therefore, colors will appear differently betwee Physical: When texture is involved, there will be variations in color, character and tone within a pro



and between product families.



# **IMAGINE**

	PROJECT
	ТҮРЕ
	SPECIFIER
	QUANTITY
	DATE
	QUANTITY

# **LEGEND**

П		_		$\odot$	special LED (upon request) RGB_RGBW_tunable
	floor-mounted	¥	pivotable	⊛	special LED (upon request) RGB, RGBW, tunable, gold+, meat+, art+, fashion+
7	wall and ceiling: recessed and surface mounted	S	rotating	0	warm dim / natural dimming LED
$\uparrow$	ceiling-mounted and wall-mounted	Œ	illuminate tilted	0	rechargeable battery powered
$\rightarrow$	wall-mounted	I	color of suspension cable	THESE	fixture with natural vivid LED (upon request)
Y	omni-directional light distribution	↓	length of suspension cable	CRI	color rendering index
	direct light distribution		reflector degree selection	<b>(K)</b>	color temperature
	direct/indirect light distribution	s s	super spot	(LM)	lumen (luminous flux)
Y	indirect light distribution	*	lens	₩ <u></u>	efficacy (lumens per watt)
	asymmetric light distribution	$\otimes$	lens pack	UGR	Unified Glare Rating (UGR) range from 5-40
X	aura light distribution	0	shine ring	*	marine grade (AISI 316 stainless steel)
R	round wall or ceiling cut-out	0	integrated shine ring with diffuser	3	walk on
7	square wall or ceiling cut-out		free individual colors 01-29	<b>②</b>	drive on
4	the supplied jig specifies the cutout dimensions	Ĉ	individual colors: 00 (free of charge), 01-25 (extra charge)	DSC	Dark Sky Compliance
<b>□+,</b> +	minimum distance (meters) lamp - object	<b>•</b>	luminaire part to be colored (F1)	Ġ	Americans with Disabilities Act (less than 4" off the wall located between 27"-84" from floor)
$\hat{\pm}$	recessed depth	lack	luminaire part to be colored (F2)		lamp protected against explosion
<b></b>	ceiling thickness in mm		luminaire part to be colored (F3)		blown glass using traditional methods by master glass blower
1	ceiling thickness selection		luminaire part to be colored (F4)	<b>♦</b> ®	acoustic material
	dimmable DP (phase), DV (0-10V), DD (dali), DS (step-dim)	•	luminaire part to be colored (F5)		protection class I, protection insulation
<b>₹</b>	included or excluded LED driver/transformer/ control gear	•	color of 3-circuit adaptor		protection class II, protection insulation
8	separately switchable	$\odot$	indirect diffuser	. <b>(1)</b>	ETL Certified to UL and CSA Standards
<b>9</b>	sensor	O	direct diffuser	։ (Մ) ու	UL Certified to UL and CSA Standards
	remote control	1	ball-proof (upon request)	<b>(1)</b>	CSA Certified to UL and CSA Standards
9	available upon request	0	accessory	<b>(Z</b> )	Certified for North American Standards

# **IP RATING**

IP20	protected against ingress of solid bodies greater than 12.5mm (finger)
IP33	protected against ingress of solid bodies greater than 2.5mm protected against sprays of water up to 60 degrees from the vertical (rain)
IP40	protected against ingress of solid bodies greater than 1mm (wire) no protection against the ingress of moisture
IP43	protected against ingress of solid bodies greater than 1mm (wire) protected against sprays of water up to 60 degrees from the vertical (rain)
IP44	protected against ingress of solid bodies greater than 1mm (wire) protected against water splashed from all directions
IP54	protected against limited ingress of dust (wet rooms/covered outdoor areas) protected against water splashed from all directions
IP65	protected against ingress of dust protected against jets of water
IP66	protected against ingress of dust protected against powerful jets of water or heavy seas
IP67	protected against ingress of dust protected against immersion of water between 15cm - 1m for 30 minutes
IP68	protected against ingress of dust protected against immersion of water under pressure for long periods

# **IK RATING**

above the surface)

	anaphotic (in the College of the Col					
IK02	protected against 0.2 joules impact (equivalent to 0.25kg mass dropped from 80mm above the surface)					
ІКОЗ	protected against 0.35 joules impact (equivalent to 0.25kg mass dropped from 140mm above the surface)					
IK04	protected against 0.5 joules impact (equivalent to 0.25kg mass dropped from 200mm above the surface)					
IK05	protected against 0.7 joules impact (equivalent to 0.25kg mass dropped from 280mm above the surface)					
IK06	protected against 1 joules impact (equivalent to 0.25kg mass dropped from 400mm above the surface)					
IK07	protected against 2 joules impact (equivalent to 0.5kg mass dropped from 400mm above the surface) $$					
IKOB	protected against 5 joules impact (equivalent to 1.7kg mass dropped from 300mm above the surface) $$					
IK09	protected against 10 joules impact (equivalent to 5.0kg mass dropped from 200mm above the surface)					

protected against 20 joules impact (equivalent to 5.0kg mass dropped from 400mm above the surface)

protected against 0.14 joules impact (equivalent to 0.25kg mass dropped from 56mm